# COMMERCIAL


Attractive, durable, and practical Xtreme Cubes are a great alternative to traditional construction methods. They are portable, have quicker overall set up and offer design flexibility.

# **FACILITIES INCLUDE:**


HOSPITALITY/CATERING



#### **OFFICES & SHOWROOMS**



**RESTROOMS** 



### RETAIL



Container Park: Las Vegas, NV (18,224sq ft)





**TRADESHOW & SPECIAL EVENT** 



# RESIDENTIAL

Choose a low maintenance alternative with all the amenities of a traditional built home. Building off-site Xtreme Cubes allow for an easier, safer and quicker building process.

## **FACILITIES INCLUDE:**

HOMES, CABINS, WORKFORCE HOUSING

Cube Cabin: Duck Creek, UT







**BATHROOM & LAUNDRY ROOMS** 





# X-FURM

Xtreme offers the X-Form concrete slab system which can be installed as a foundation or as a driving, parking or patio surface.




## **FEATURES:**

- No tools required for X-Form assembly
- Center lifting eye for portability
- Signature "X" rebar formation ensures perfectly square tile
- Leave NO trace, green & eco-friendly









# **WELCOME TO XTREME CUBE**™



A division of **Xtreme Manufacturing,**™ Xtreme Cube™ produces portable, durable and highly customizable structures that can be utilized in almost any application.

## WHAT IS AN XTREME CUBE?

The Xtreme Cube modular building system begins with a structural steel space frame that is available in 8ft, 10ft and 12 ft widths and lengths, where a height of 10ft is standard, but optional 12ft height is available. Xtreme Cube structures are multi-story capable and available in lengths up to 60ft.

The space frame can be customized to the client's exact requirements, including walls, doors, windows, electrical, HVAC, plumbing, data, décor and furnishings, and are delivered turnkey with plug and play connections.

All Xtreme Cubes have a versatile corner design for easy pick up, connections and anchoring on-site. They also feature forklift pockets for ease of moving and transporting.

The welded steel structure and high quality components permit an unlimited number of mobilizations and a long usable life.



**Xtreme Cube™** structures are easily transported and can be reconfigured into unlimited configurations that offer construction contractors a long-term, yet highly flexible solution for pre-construction job site facilities. Structures range from security gatehouses, to training facilities, office complexes, tool rooms and on-site maintenance workshops.







# MUUSTRIAL

Xtreme Cubes provide the ideal solution to creating workspaces in urban and remote industrial environments, including those with hazardous or blast conditions. All cubes are engineered for your location (wind, snow and seismic).

## **FACILITIES INCLUDE: OFFICES**




Flexibility to work from anywhere, office cubes are climate controlled and can be equipped with a convenient on-site restroom.

#### **BREAK ROOMS & LOCKER ROOMS**



## **TOOL/HOSE ROOM**



#### **LUBE CUBE & HAZMAT STORAGE**





#### **MAINTENANCE FACILITIES & WORKSHOPS**







## **SECURITY BOOTHS & GATEHOUSES**





## **DATA & POWER DISTRIBUTION**











12' W x 12' L